

Durham Campus

Business Communication Post-Graduate Certificate

Registration Guide
Summer Term
May 2, 2024 Entry

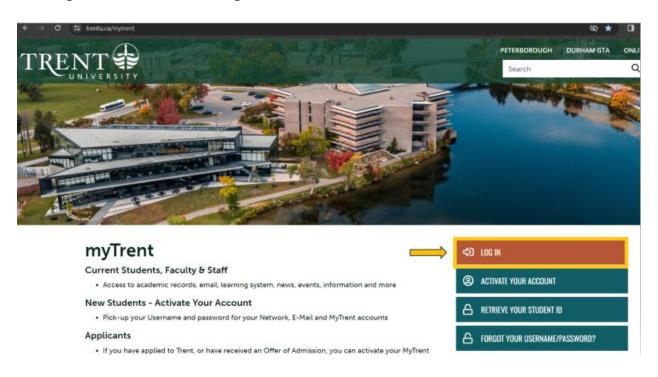
Durham Campus | Registration Guide | May 2024 Start

Registration Steps

1. In the search bar, type https://www.trentu.ca/mytrent/

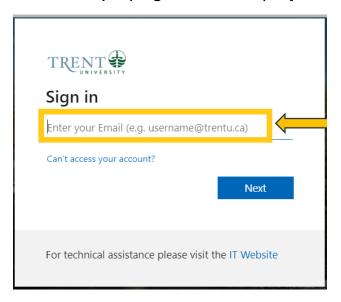


2. To the right of the screen > click Log In



3. Enter your **Trent email address** (<username>@trentu.ca)

Durham Campus | Registration Guide | May 2024 Start

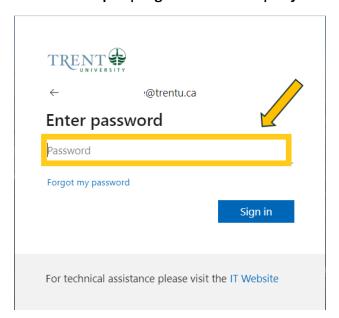


4. Click Next

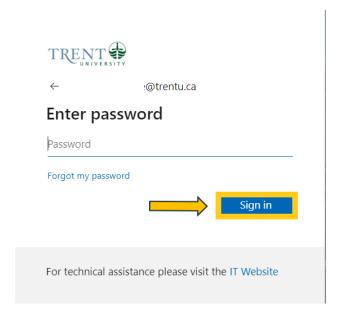


5. Enter your password

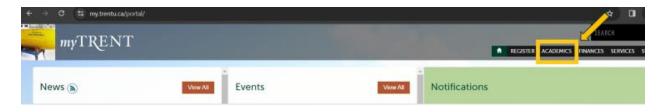
Durham Campus | Registration Guide | May 2024 Start



6. Click Sign in

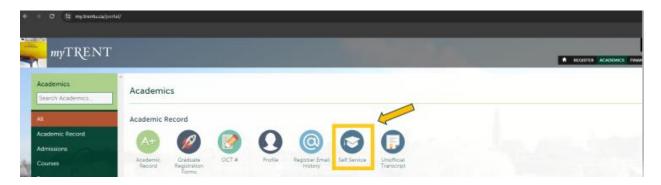


7. At the top right corner of myTrent portal, click **Academics** tabs

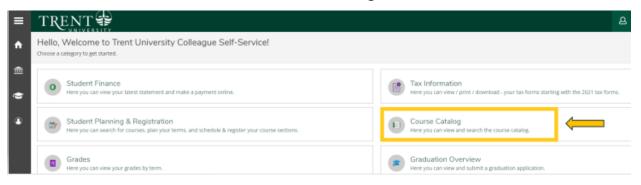


Durham Campus | Registration Guide | May 2024 Start

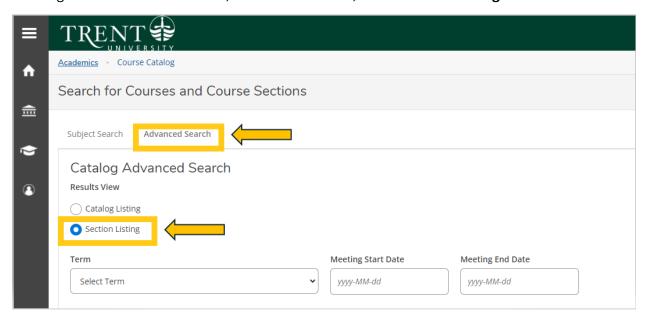
8. Within the Academics Tab, under the Academic Record header > click **Self Service** (blue image of **graduation cap**)



9. Once redirected to Self Service, click on Course Catalog

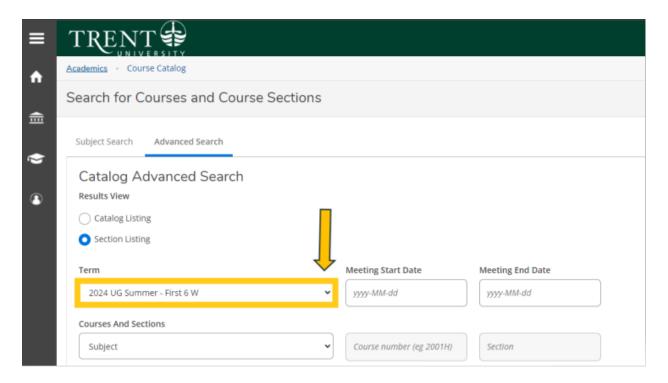


10. Using the Advanced Search Tab, under Results View, select Section Listing

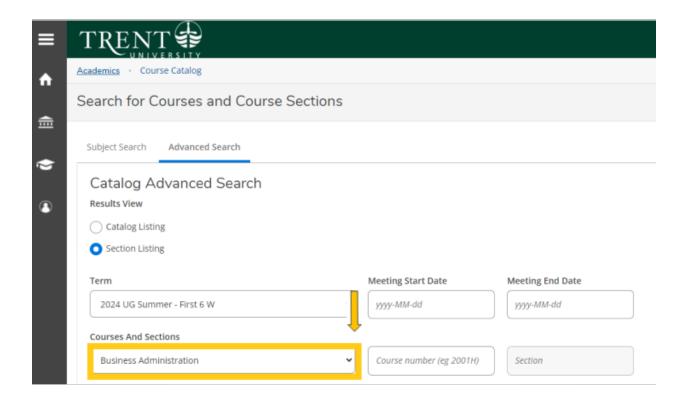


Durham Campus | Registration Guide | May 2024 Start

11. Under Term, select 2024 UG Summer - First 6 W from the drop-down menu

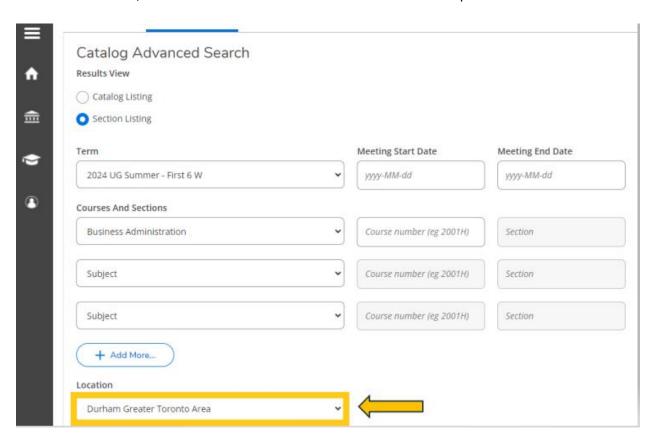


12. Under Courses And Sections, select **Business Administration** from the drop-down menu

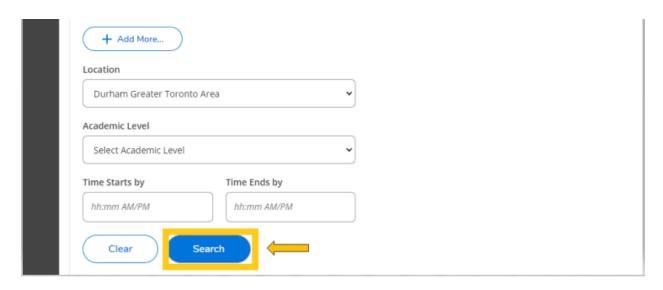


Durham Campus | Registration Guide | May 2024 Start

13. Under Location, select Durham Greater Toronto Area from the drop-down menu



14. Click Search

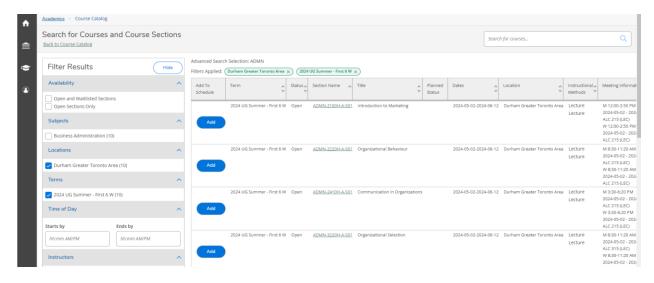


15. You will be directed to the course listing page. You will need to scroll through this page to locate the required in-person S61 courses. The courses will appear in numerical order. On this step you are planning your courses.

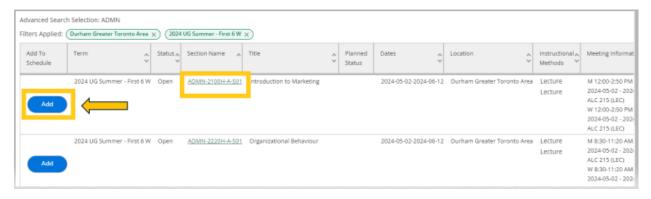
Durham Campus | Registration Guide | May 2024 Start

The required in-person S61 courses are:

- ADMN 2100H: Intro to Marketing (Summer Session 1-S61)
 - ADMN-2100H-A-S01
 - o In-person Durham Campus, Building ALC, Section A
- ADMN 2410H: Communications in Organizations (Summer Session 1 S61)
 - o ADMN-2410H-A-S01
 - o In-person Durham Campus, Building ALC, Section A

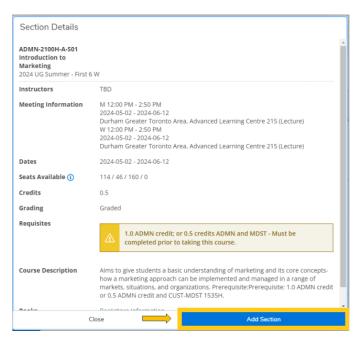


16. Locate ADMN-2100H-A-S01 > click Add

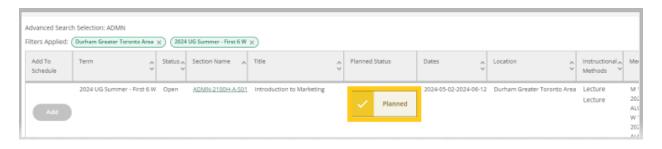


Durham Campus | Registration Guide | May 2024 Start

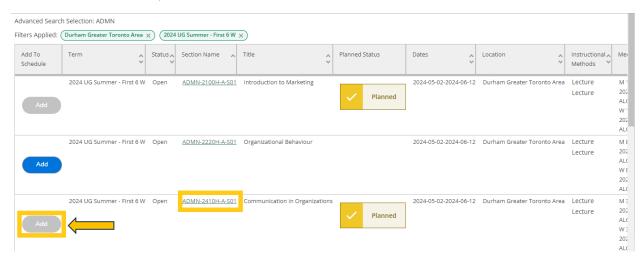
17. A pop-up menu will appear with additional course information, click **Add Section** (bottom right of screen)



18. The course will then show as 'Planned', registration is not complete

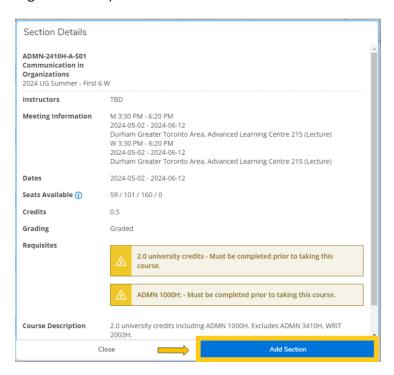


19. Locate next S61 course, ADMN-2410H-A-S01 > click Add

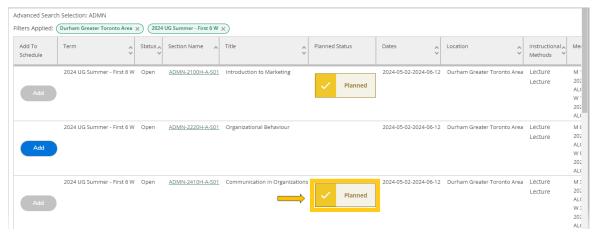


Durham Campus | Registration Guide | May 2024 Start

20. A pop-up menu will appear with additional course information, click **Add Section** (bottom right of screen)

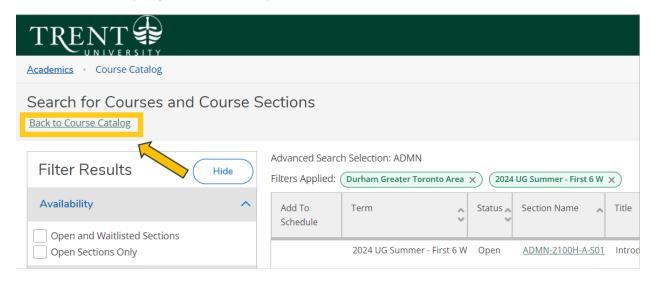


21. The course will then show as 'Planned', registration is not complete



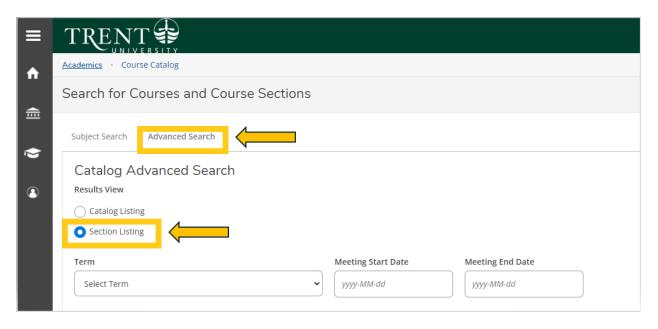
22. Once you have added the S61 required in-person courses > click **Back to Course Catalog** in the top left hand corner of the page

Durham Campus | Registration Guide | May 2024 Start



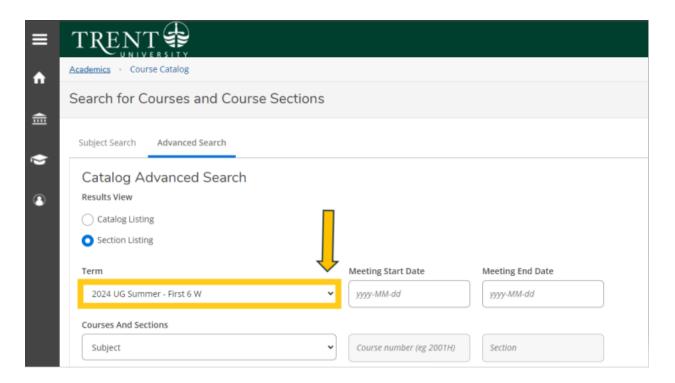
23. You will now need to choose the required Communications web course for S61, this is the first half of the summer term.

Using the Advanced Search Tab, under Results View, select Section Listing

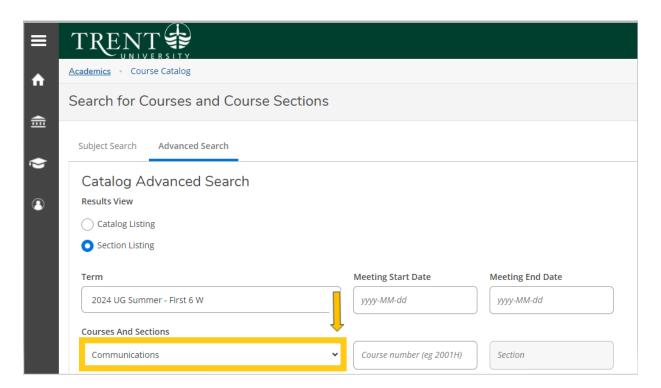


24. Under Term, select 2024 UG Summer - First 6 We from the drop-down menu

Durham Campus | Registration Guide | May 2024 Start

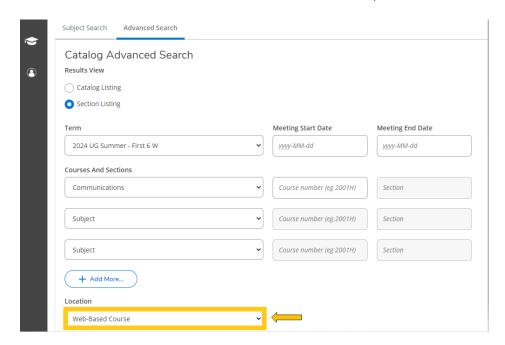


25. Under Courses And Sections, select **Communications** from the drop-down menu

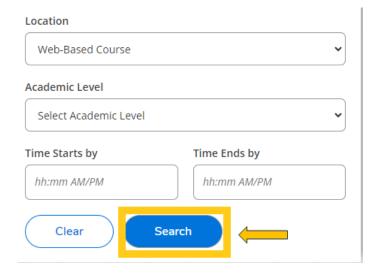


Durham Campus | Registration Guide | May 2024 Start

26. Under Location, select Web-Based Course from the drop-down menu



27. Click Search

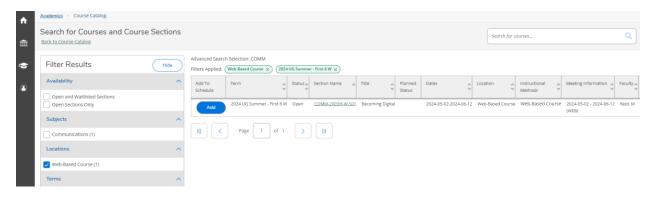


28. You will be directed to the course listing page. You will need to scroll through this page to locate the required Web-based S61 course. The courses will appear in numerical order. On this step you are planning your courses.

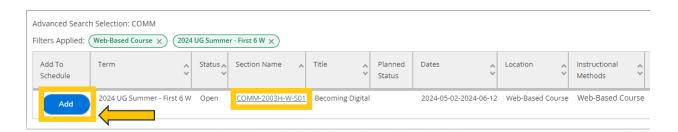
Durham Campus | Registration Guide | May 2024 Start

The required Web-Based S61 course is:

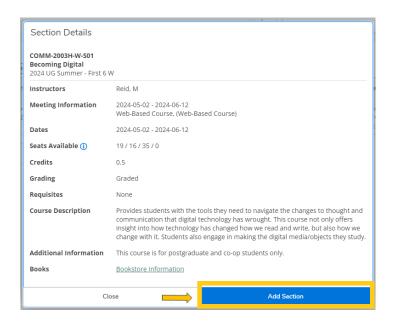
- COMM 2003H: Becoming Digital (Summer Session 1-S61)
 - o COMM-2003H-W-S01
 - o Web-Based Course, Section W



29. Locate COMM-2003H-W-S01 > click Add

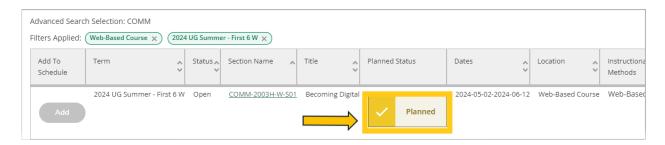


30. A pop-up menu will appear with additional course information, click **Add Section** (bottom right of screen)



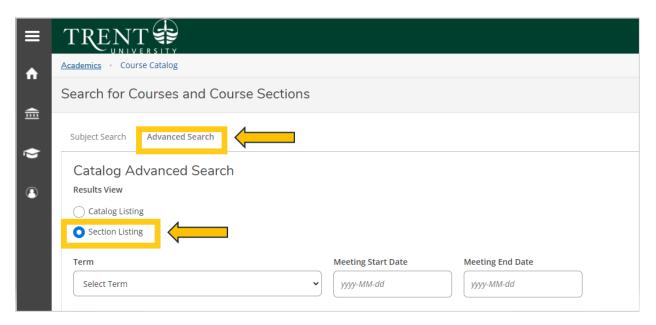
Durham Campus | Registration Guide | May 2024 Start

31. The course will then show as 'Planned', registration is not complete



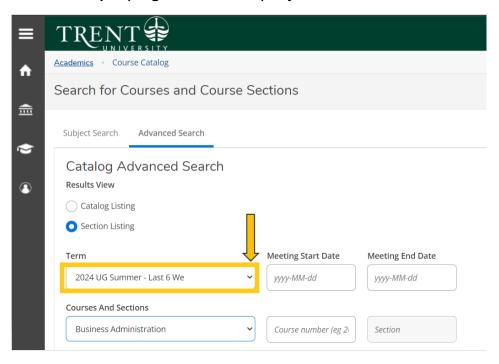
32. You will now need to choose your required S62 in-person courses, this is the second half of the summer term.

Using the Advanced Search Tab, under Results View, select Section Listing

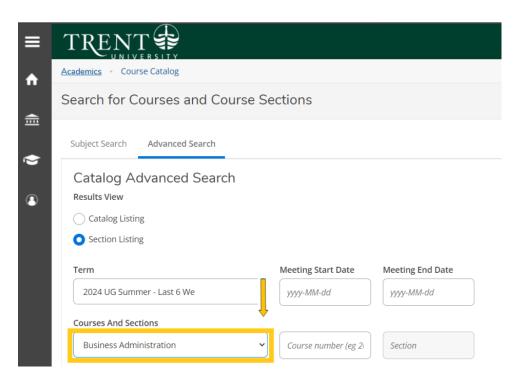


33. Under Term, select **2024 UG Summer – Last 6 We** from the drop-down menu

Durham Campus | Registration Guide | May 2024 Start

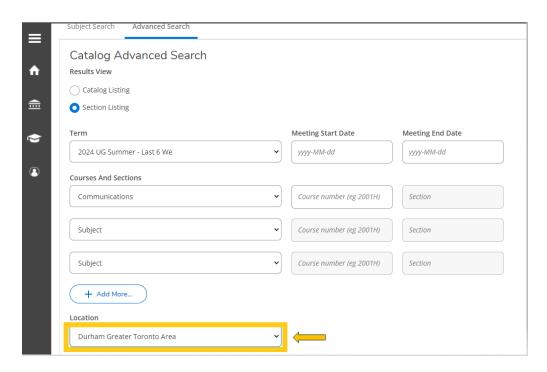


34. Under Courses And Sections, select **Business Administration** from the drop-down menu

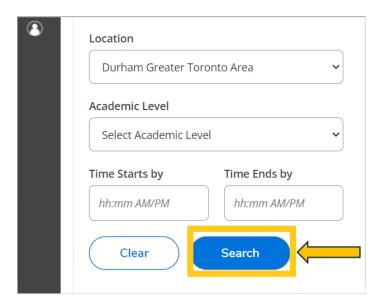


35. Under Location, select **Durham Greater Toronto Area** from the drop-down menu

Durham Campus | Registration Guide | May 2024 Start



36. Click Search

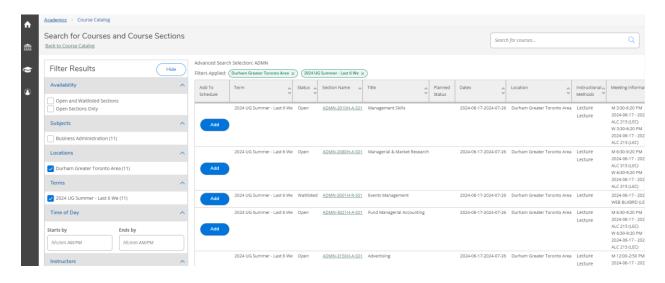


37. You will be directed to the course listing page. You will need to scroll through this page to locate the required in-person S62 course. The courses will appear in numerical order. On this step you are planning your courses.

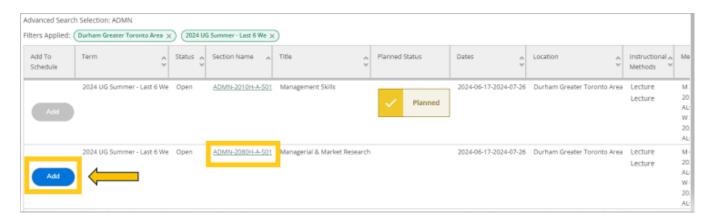
Durham Campus | Registration Guide | May 2024 Start

The required in-person S62 course is:

- ADMN 2080H: Managerial and Market Research (Summer Session 2-S62)
 - o ADMN-2080H-A-S01
 - o In-person Durham Campus, Building ALC, Section A

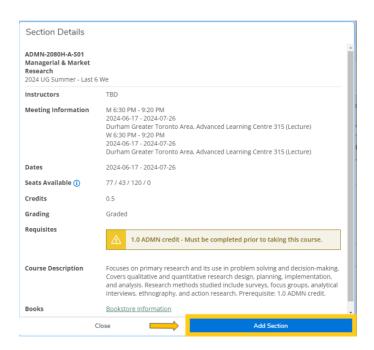


38. Locate ADMN-2080H-A-S01 > click Add

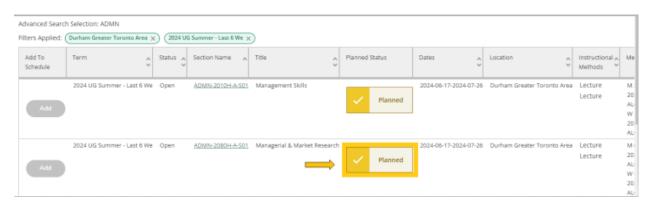


39. A pop-up menu will appear with additional course information, click **Add Section** (bottom right of screen)

Durham Campus | Registration Guide | May 2024 Start

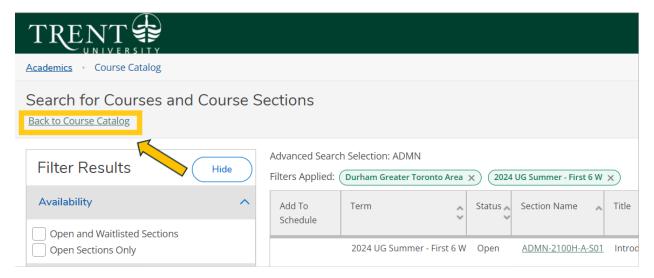


40. The course will then show as 'Planned', registration is not complete



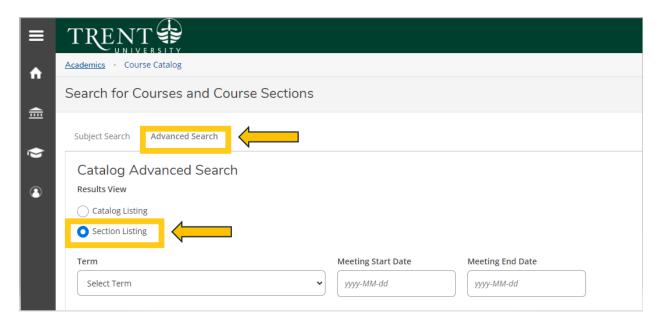
41. Once you have added the S62 required in-person course > click **Back to Course Catalogue** in the top left hand corner of the page

Durham Campus | Registration Guide | May 2024 Start



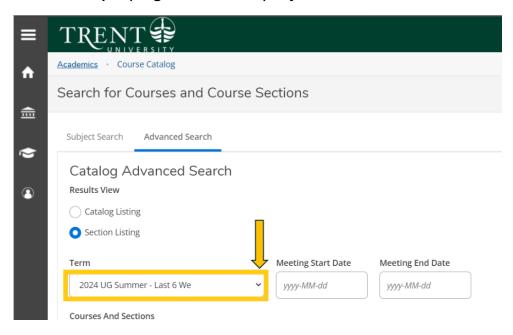
42. You will now need to choose the required in-person Communications course for S62, this is the second half of the summer term.

Using the Advanced Search Tab, under Results View, select Section Listing

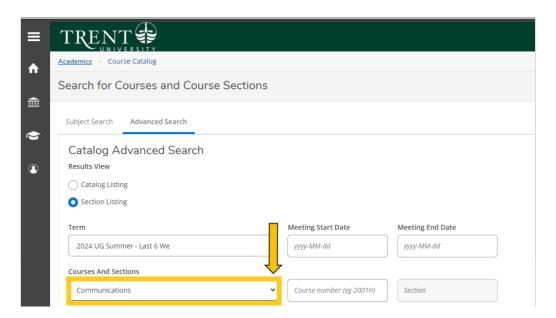


43. Under Term, select 2024 UG Summer - Last 6 We from the drop-down menu

Durham Campus | Registration Guide | May 2024 Start

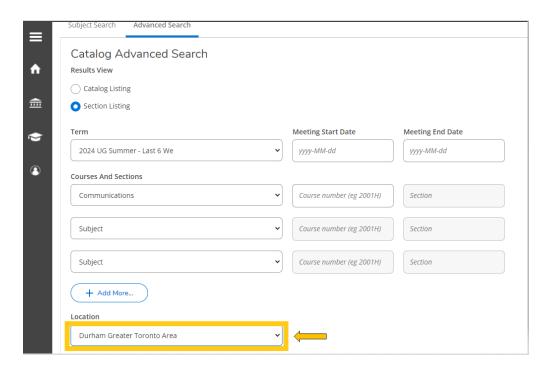


44. Under Courses And Sections, select **Communications** from the drop-down menu

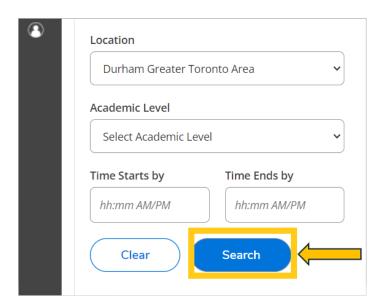


45. Under Location, select Durham Greater Toronto Area from the drop-down menu

Durham Campus | Registration Guide | May 2024 Start



46. Click Search

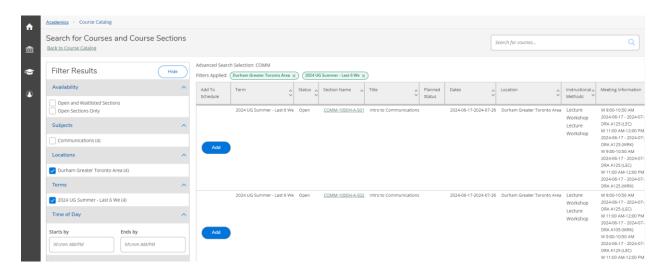


47. You will be directed to the course listing page. You will need to scroll through this page to locate the required in-person S62 Communications course. The courses will appear in numerical order. On this step you are planning your courses.

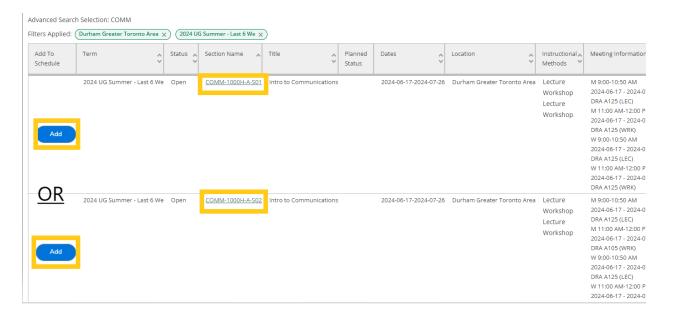
Durham Campus | Registration Guide | May 2024 Start

The required in-person Communications S62 course is:

- COMM 1000H: Introduction to Communication (Summer Session 2-S62)
 - o COMM-1000H-A-S01 or COMM-1000H-A-S02
 - o Thornton Campus, Section 1 or 2

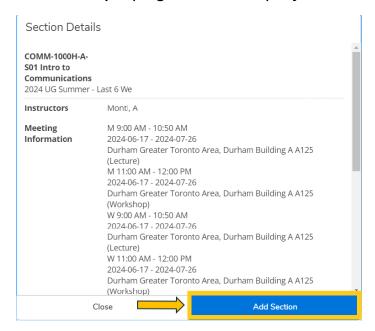


48. Locate COMM-1000H-A-S01 or COMM-1000H-A-S02> click Add

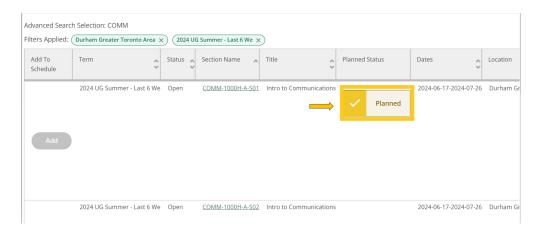


49. A pop-up menu will appear with additional course information, click **Add Section** (bottom right of screen)

Durham Campus | Registration Guide | May 2024 Start

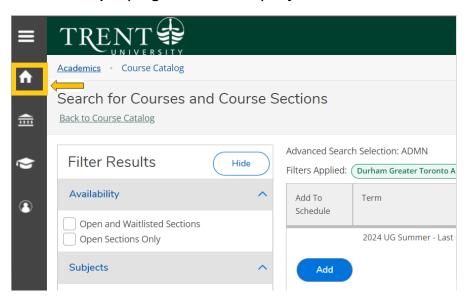


50. The course will then show as 'Planned', registration is not complete

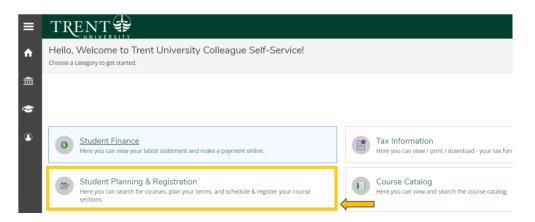


51. Once you have added the S62 required in-person courses to your plan > go to **left**navigation pane > click on the **House**. This step will ensure you register for the courses.

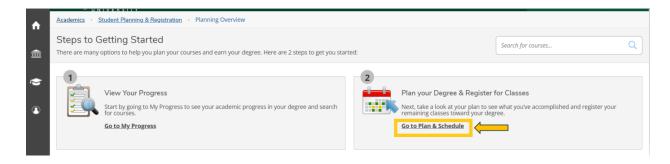
Durham Campus | Registration Guide | May 2024 Start



52. Click on 'Student Planning & Registration'. This is where you will register for your courses.

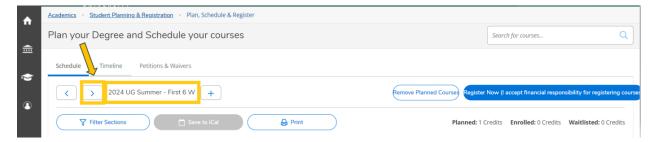


53. Click on "Go to Plan & Schedule"

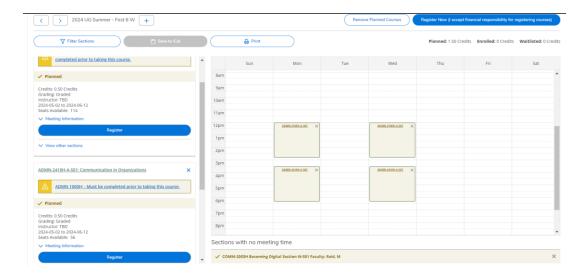


54. Click the right arrow to locate the term: 2024 UG Summer - First 6 W

Durham Campus | Registration Guide | May 2024 Start



You will see all the **S61** (first 6 weeks) planned courses in yellow/brown. Courses in yellow/brown are planned and not registered. The web course will appear at the bottom of the calendar with the course code and name.

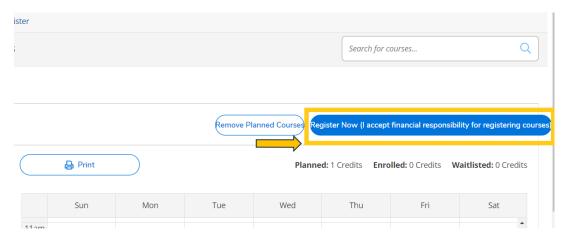


55. Click the blue 'Register Now (I accept financial responsibility for registering courses' button in the top right corner to register in the S61 (first 6 weeks courses).

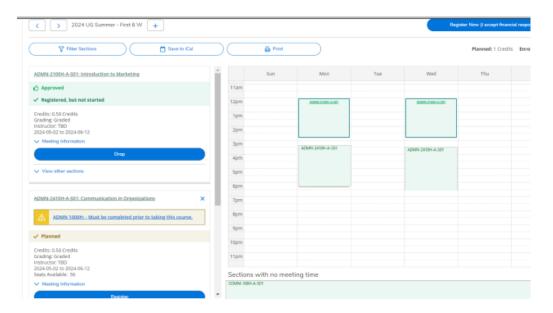
If you receive an error regarding pre-requisites, please email <u>businesscertificates@trentu.ca</u>

If you receive an error that your offer has not yet been accepted, please email admissions@trentu.ca

Durham Campus | Registration Guide | May 2024 Start



56. Your courses will turn green once you have successfully registered in the S61 courses.



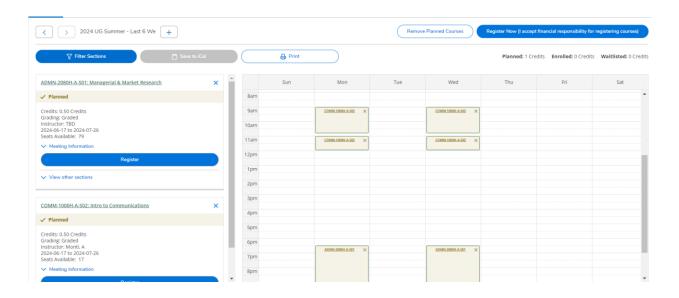
57. Next you will register for your S62 courses (second 6 week courses).

Click the right arrow to locate the term: 2024 UG Summer - Last 6 We



Durham Campus | Registration Guide | May 2024 Start

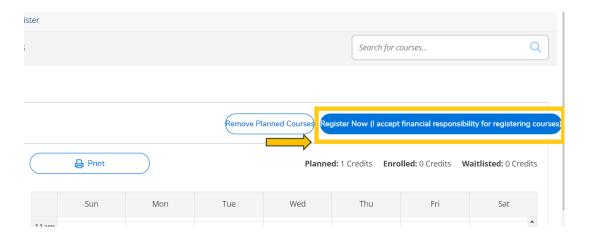
58. You will see all the S62 (last 6 weeks) planned courses in yellow/brown. Courses in yellow/brown are planned and not registered.



59. Click the blue 'Register Now (I accept financial responsibility for registering courses' button in the top right corner to register in the S62 (last 6 weeks courses).

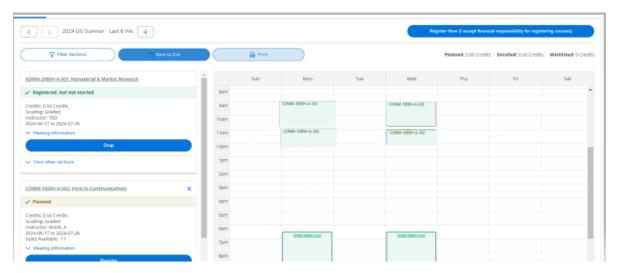
If you receive an error regarding pre-requisites, please email businesscertificates@trentu.ca

If you receive an error that your offer has not yet been accepted, please email admissions@trentu.ca



60. Your courses will turn green once you have successfully registered in the S62 courses.

Durham Campus | Registration Guide | May 2024 Start



54. Congratulations, you are now registered for your summer term courses for the Durham Business Communication Post-Graduate Certificate!

Reminder: The last day to change/add courses is May 2, 2024. After this date, no changes can be made.